

LAWRENCE TECHNOLOGOCAL UNIVERSITY

STUDENTS AT-A-GLANCE



3,256 students enrolled



 $630\,$ degrees & certificates awarded



 $334\,$ baccalaureate degrees awarded

82% undergraduate retention rate



\$18.2m institutional student aid



\$11,717 average scholarship/grant



11:1 student to faculty ratio

2 out of 10 undergrads receive Pell grants



9 out of 10 students are employed or enrolled in graduate school six months after graduation



5 out of 10 students are non-white



6 out of 10 undergraduates do not have student loans

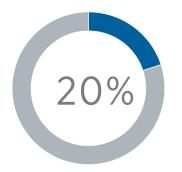


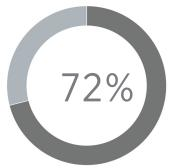
95% graduates complete in 6 years or fewer

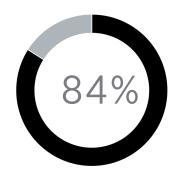
1 out of every 5 undergraduates from Michigan qualifies for the Michigan Tuition Grant

72 percent of undergraduates receive institutional grants or scholarships

84 percent of LTU students are from Michigan









Unless otherwise noted, data is from FY 2019-2020. For more information please visit: micolleges.org

MICU MEMBERS

Adrian College Albion College Alma College **Andrews University** Aquinas College Baker College Calvin College Cleary University College for Creative Studies Concordia University -Cornerstone University Davenport University Ann Arbor Finlandia University Hope College Kalamazoo College Kettering University Lawrence Technological Madonna University University Northwood University Marygrove College Olivet College Siena Heights University Spring Arbor University University of Detroit Mercy Walsh College



micolleges.org